Development of High Energy Lithium Batteries for Electric Vehicles

Herman A. Lopez Envia Systems



2012 DOE Vehicle Technologies Program Review

Project ID: ES137

Date: May 16th, 2012

This presentation does not contain any proprietary, confidential, or otherwise restricted information



Overview

1.1

1.1

1.1

1.1

1.1

1 1

11

1 1

1.1

1.1

TIMELINE

- Project start date: Dec 2010
- Project end date: Jun 2013
- Percent complete: 57%

BUDGET

- Total project funding:
 - ✓ DOE: \$1,832K
 - ✓ Contractor: \$1,832K
- Funding received in FY2011
 ✓ \$761K
- Funding for FY2012
 - ✓ \$1,030K

GOALS

Develop high capacity cathodes, screen commercial anodes and electrolyte formulations and integrate them to build high capacity (20-40Ah) pouch cells that meet the USABC minimum target goals for Electric Vehicles

TASKS

- Material screening & development
- Material scale-up
- Large cell development
- Large cell testing

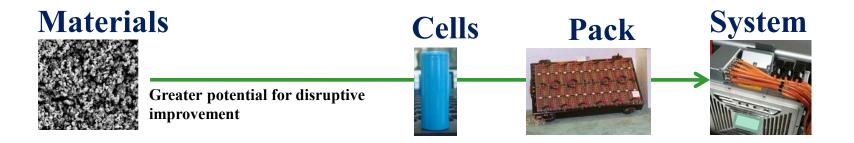
DELIVERABLES

• Demonstrate cells that meet the minimum USABC EV targets and deliver them to a third party (INL, SNL & NREL) for independent validation





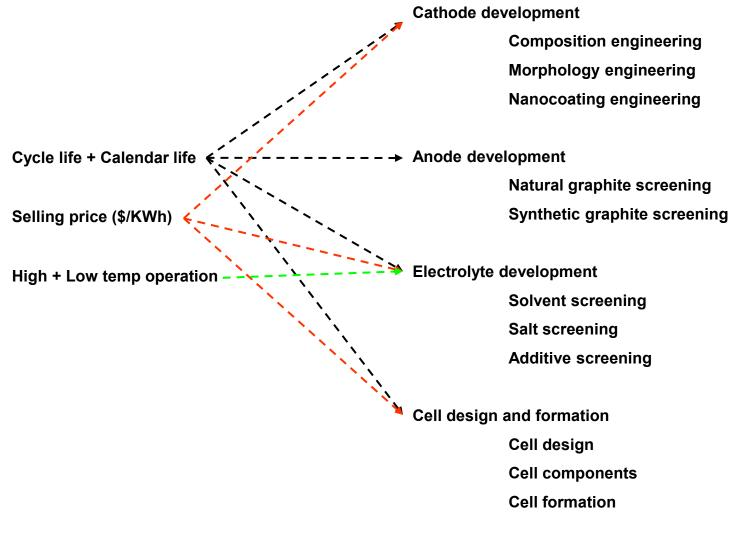
- Incorporated in July, 2007. Located in Silicon Valley, California
- Investments from venture capital, GM, Asahi Glass & Asahi Kasei
- Focused on High Capacity Manganese Rich (HCMRTM) cathodes & Silicon-Carbon composite anodes for Lithium ion batteries
- Envia's high energy Li-ion battery materials reduce battery costs at the material and pack level and also improve miles per charge and reduce weight
- Recipient of USABC, ARPA-E, R&D 100 awards







Improvement Plan







Cell Specification

SYSTEM VALUES

Number	Systems Performance Metrics	LONG TERM GOALS	MINIMUM GOALS FOR LONG TEARM COMMERCIALIZATION
1	Power Density 80% DOD/30 sec (W/L)	600	460
2	Specific Power - Discharge, 80% DOD/30 sec (W/kg)	400	300
3	Specific Power - Regen, 20% DOD/10 sec (W/kg)	200	150
4	Energy Density - C/3 Discharge (Wh/L)	300	230
5	Specific Energy - C/3 Discharge Rate (Wh/kg)	200	150
6	Specific Power/Specific Energy Ratio	2:1	2:1
7	Total Pack/Cell Size (kWh)	40	40
8	Life (Years)	10	10
9	Cycle Life - 80% DOD (Cycles)	1000	1000
10	Power & Capacity Degradation (% of rated spec)	20	20
11	Selling Price - 25,000 units @ 40 kWh (\$/kWh)	100	<150
12	Operating Environment (°C)	-40 to +85	-40 to +50
13	Normal Recharge Time (hr)	3 to 6	6
14	High Rate Charge @ 150 W/kg	40-80% SOC in 15 min	20-70% SOC in <30 min
15	Continuous discharge in 1 hr - No Failure (% of rated energy capacity)	75	75
16	Battery scaling factor (BSF)		
17	Battery Capacity (Ah)		

CELL VALUES

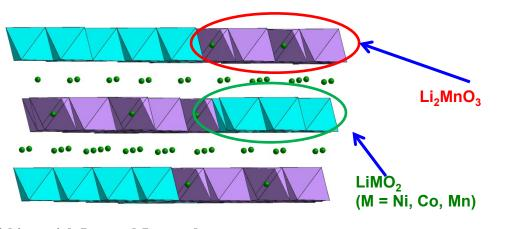
EXPECTED CELLS USABC LONG Term Goals for Commercialization	EXPECTED CELLS (USABC MINIMUM Goals for Long Term Commercialization)
1034	793
571	429
286	214
517	397
286	214
2:1	2:1
0.144	0.144
10	10
1000	1000
20	20
100	<150
-40 to +85	-40 to +50
3 to 6	6
40-80% SOC in 15 min	20-70% SOC in <30 min
75	75
279 (93s, 3p)	279 (93s, 3p)
40	40

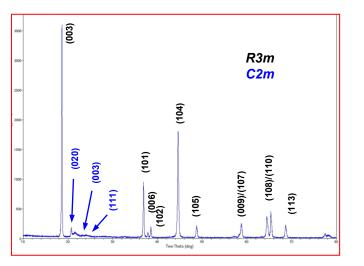
Cell Specifications were derived from USABC SYSTEM goals





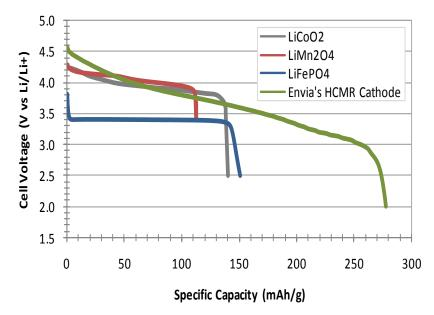
High Capacity Manganese Rich (HCMRTM) Cathode





Lithium-rich Layered-Layered Li₂MnO₃.LiMO₂ Composites


 Composite HCMRTM cathode materials with 2x higher specific capacity and lower cost when compared to commercially available materials









Envia's HCMRTM Cathode Development



SEM image of HCMR[™] Cathode (dense cathode for high energy applications)



SEM image of HCMRTM Cathode cathode for high power applications)



TEM image of nanocoated HCMR[™] Cathode

By engineering the cathode composition, structure, dopants, morphology and nano-coating, Envia is able to precisely control and tune the specific capacity, cycle life, calendar life, rate capability and physical properties of the material to match any application





Electrolyte Development

Electrolyte Target Specifications:

Performance Metrics	Electrolyte Target
Low and high temperature working range (°C)	-40 to 50
Conductivity (mS/cm)	> 1
Large operating voltage window (V)	2.0 to 5.0
Support long cycle life	1000

• Investigate various electrolytes compositions (solvents, salt concentrations & additives) to improve:

- ✓ High voltage operation
- ✓ Anode-electrolyte SEI
- ✓ Cathode-electrolyte SEI
- ✓ Low temperature and high temperature operation
- Electrolyte screening/testing plans:
 - \checkmark Oxidation potential
 - ✓ *Conductivity at different temperatures*
 - ✓ Cycle life in coin cell and pouch cell formats (single layer, 1Ah, 20Ah & 40Ah)





- Envia's electrolyte is based on commercially available chemicals:
 - ✓ $Salt LiPF_6$, salt 2#, salt #3.
 - ✓ Solvents Proprietary organic solvents (commercially available carbonates)

✓ Additives – Commercially available Lithium compounds

- All components for Envia's high voltage electrolyte are in mass production, readily available and commonly used in consumer electronics
- A new Electrolyte has been developed that exhibits improved low temperature performance when compared to current high voltage Baseline electrolyte
 - ✓ USABC low temperature target specifications are meet down to -30°C (>10% energy retention)






Anode Development

Anode requirements:

- High rate capability (minimum capacity loss up to 2C)
- Low impedance (low charge transfer resistance)
- High thermal stability

Screening of Different Anodes:

- Various commercially available graphite anodes were identified and screened
- Anodes tested had different morphologies (particle size, tap density and surface area):



Anode Summary:

• After screening numerous commercially available carbon-based anodes, Envia down selected an anode that works well with HCMRTM cathode





- Testing has been carried out by following USABC testing protocols
- Detail HPPC (hybrid pulse power characterization) and DST (dynamic stress test) protocols were obtained from Idaho National Lab
- Testing has been carried out on 1Ah and 20Ah pouch cells



Ongoing cell testing:

- Baseline, 1Ah cells
- Cell build #1, 1Ah cells
- Cell build #1, 20Ah cells
- Cell build #2, 20Ah cells
- Cell build #3, 20Ah cells





Cell Specifications

Cell Type	Prismatic Polymer
U L	v

Size 0993190P

Capacity 20.5 Ah

Nominal Voltage 3.56 V

Specific Energy 218 Wh/kg

Power Density 1100 W/L

Discharge Pulse 600 W/kg

Power@80%DoD

Max. continuous 60 Amps

Discharge current

Weight 0.335 kg

73Wh, 20Ah Cell



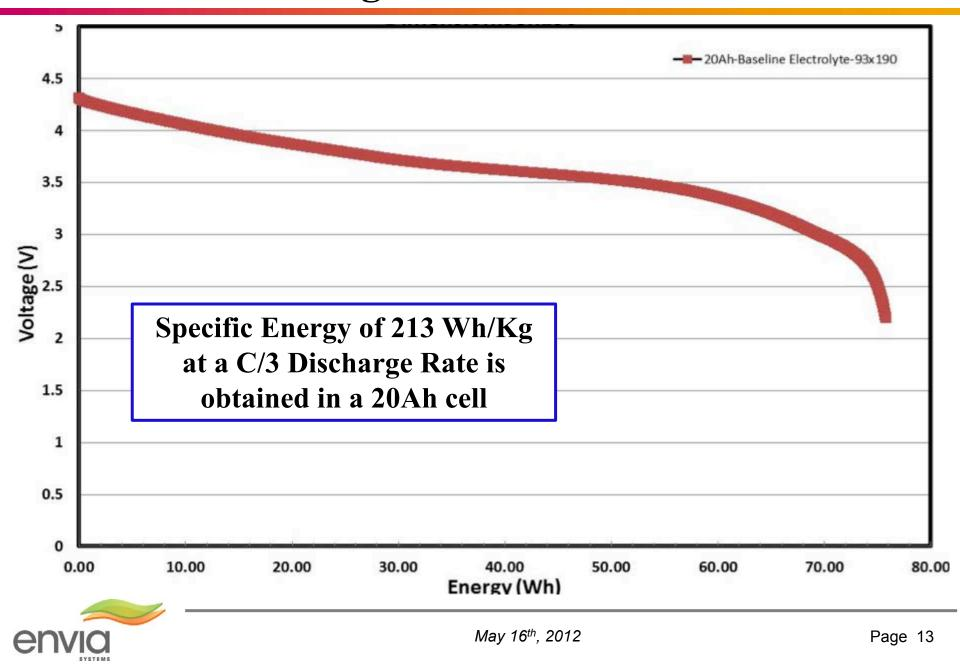
Cells are tested at 30 °C



May 16th, 2012

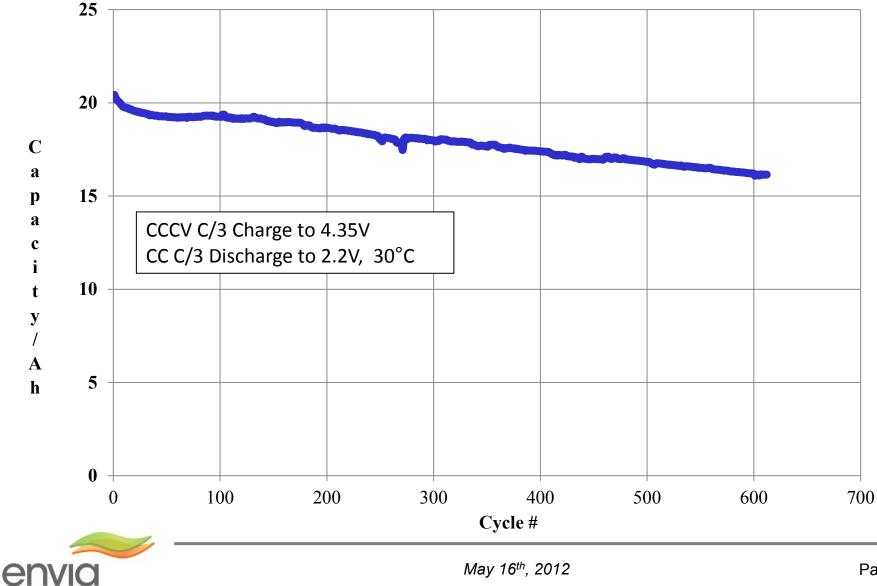


Discharge Curve at C/3 Rate

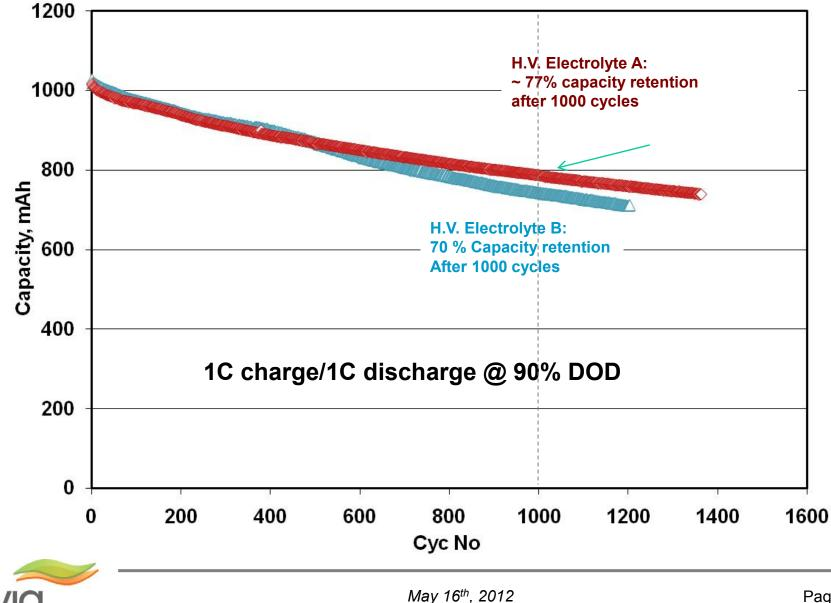




Cycle life of 73Wh, 20Ah Cell

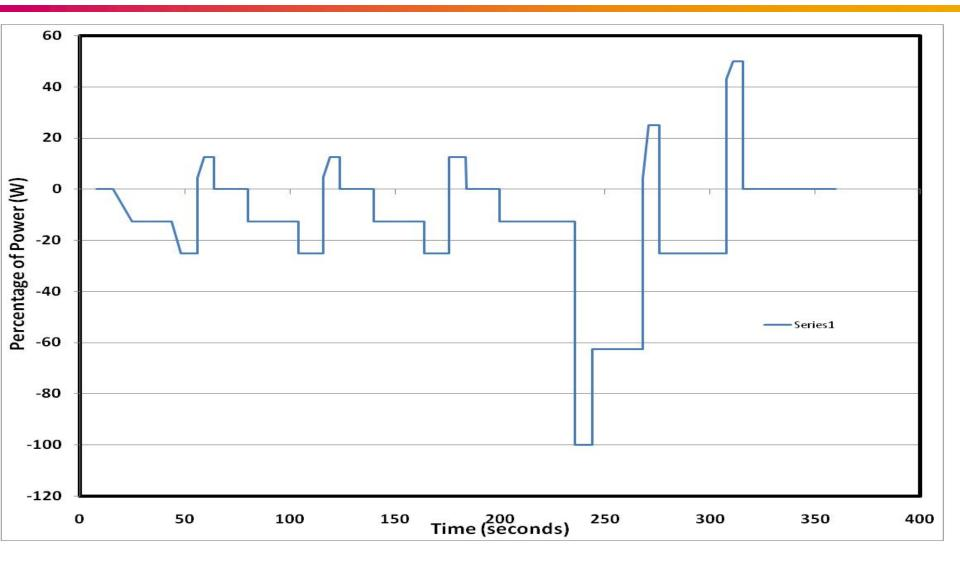








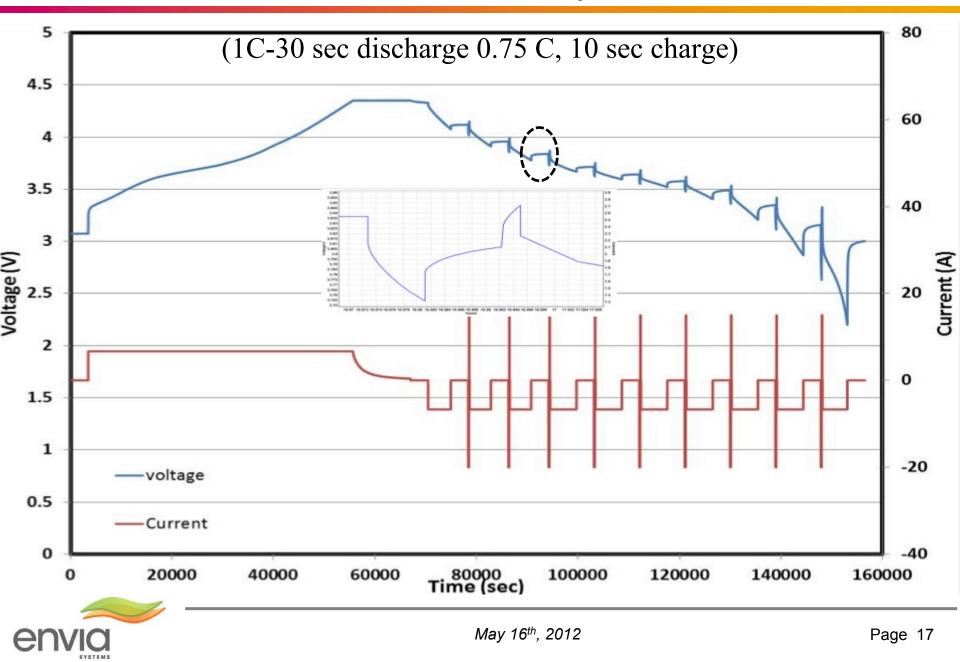
DST Power Cycle





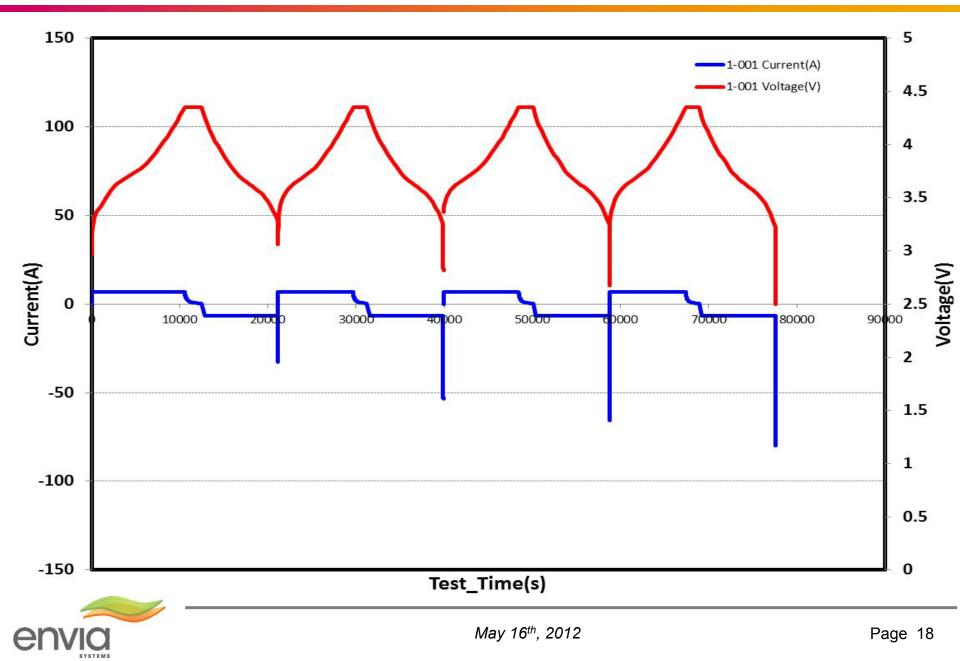


EVPC Study





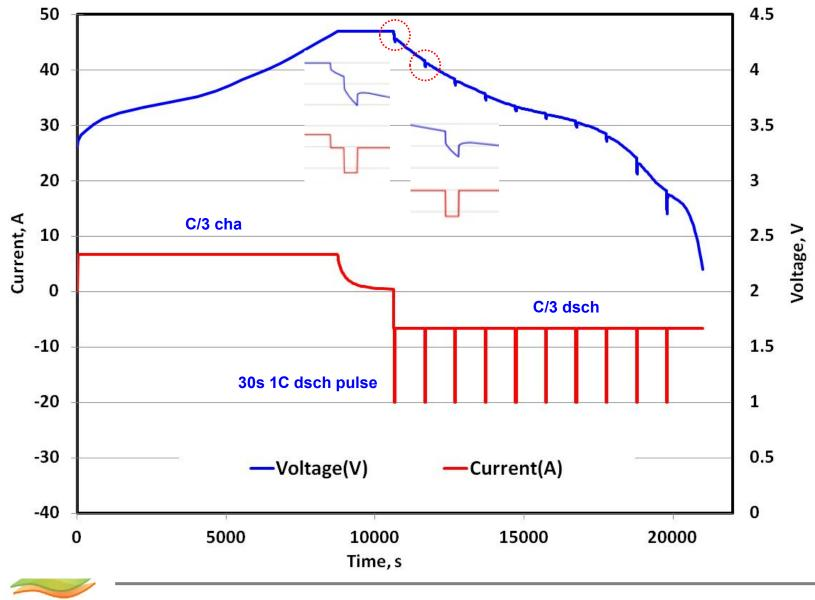
Peak Power Evaluation



Low Peak Power Test (LPPT) Protocol



env





- Continuing to develop materials and cell designs that meet the minimum USABC EV target specifications
- Value Proposition:
 - Highest Energy Density with low cost metals implies:
 - Lowest battery Weight
 - Lowest cost \$/KWh
 - Long driving range
 - Excellent safety
 - Mass manufacturable process
- Strong IP portfolio: Over 25 pending patents
- Market: Fast growing and emerging EV & PHEV market

