NORTH CENTRAL TEXAS ALTERNATIVE FUEL AND ADVANCED TECHNOLOGY INVESTMENTS

Carrie Reese
North Central Texas Council of Governments
May 12, 2011



Project ID # ARRAVT057

This presentation does not contain any proprietary, confidential, or otherwise restricted information.

OVERVIEW

Timeline

- Start January 29, 2010
- End January 28, 2014
- 39% of Activities Complete

Budget

- Total Project \$35,699,187
- DOE Funds \$13,181,171
- Cost Share \$22,009,580
- 37% Federal / 63% Match
- 32% Expended to Date

Barriers

- 3rd Party Administration
- Timely Implementation
- Full Realization of Benefits

Subrecipient Partners

- Local Governments
- School Districts
- Private Sector Companies
- International Airport
- Non-Profit Organization

RELEVANCE: OBJECTIVES

Increase the Use, Availability, and Awareness of Alternative Fuels and Advanced Technology Vehicles

Improve Air Quality By Reducing Criteria Pollutant and Greenhouse Gas Emissions

Reduce Petroleum Consumption and Energy Use

Create/Preserve Jobs, Stimulate Economic Recovery, and Invest in Long Term Growth in Line with American Recovery and Investment Act (ARRA) Goals

APPROACH: PROJECT SELECTION

NCTCOG is the Administrator of DOE Funds (\$13,181,171)

22 Project Partners Were Pre-Identified in an Open Process Prior to Submittal of an Application to DOE

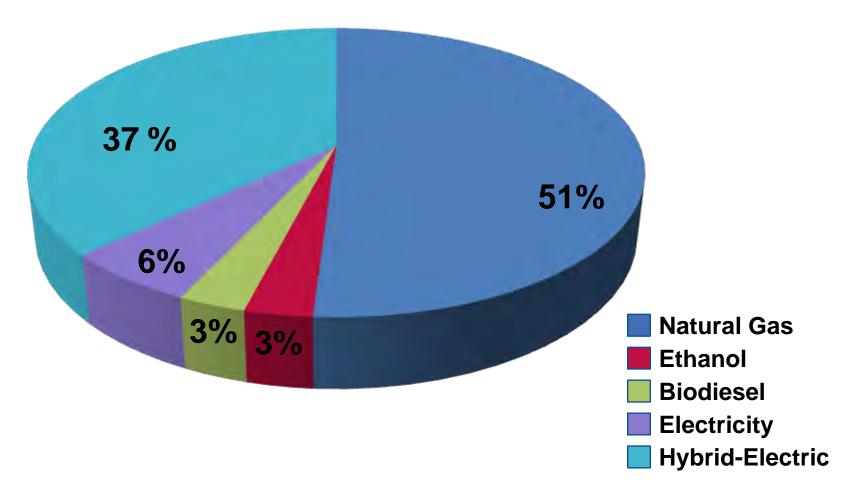
Since Award, Several Projects Have Been Withdrawn and Several Projects Have Been Completed Under Budget

Unexpended Funds (\$211,482) Were Reallocated on a Competitive Basis to Current Project Partners for Additional Eligible Activities

Contingency List of Projects Approved for Use as Needed

APPROACH: FUEL NEUTRAL

Vehicle/Infrastructure Projects: Percent of Funding



APPROACH: PROJECT PACKAGE

- 376 Light-, Medium-, and Heavy-Duty Vehicles: Natural Gas, Gasoline-Electric Hybrid, Diesel-Electric Hybrid, and All Electric
- 11 Refueling Sites: Natural Gas, Electric, Ethanol, and Biodiesel

Project Benefits*

- 67.7 Tons Nitrogen Oxides (NO_x) Reduced
 - 4.5 Tons Volatile Organic Compounds (VOC) Reduced
 - 0.8 Tons Particulate Matter (PM) Reduced
- 1,509 Tons Carbon Dioxide (CO₂) Reduced
 - 1.25 Million Gallons of Petroleum Displaced

^{*}Emission results quantified using the Clean Cities Area of Interest 4 Emissions Benefit Tool, estimating results of vehicle projects only. Petroleum displacement is also for vehicles only.

APPROACH: MILESTONES

Original Deadline	Revised/Actual Deadline	Tasks
October 2009	January 2010	Agreement Executed with DOE
February 2010	November 2010	Agreements Executed with Subgrantees
March 2010	October 2010	100% of NEPA Documentation Submitted
March 2010	April 2011	100% of NEPA Clearance Received
June 2010	September 2010	50% of Vehicle Orders Completed
September 2010	March 2011	50% of Vehicles Deployed
June 2011	October 2011	100% of Vehicle Orders Completed
December 2011	December 2011	100% of Vehicles Deployed
March 2010	March 2011	50% of Infrastructure Development Started
June 2011	September 2011	50% of Infrastructure Development Complete
December 2010	September 2011	100% of Infrastructure Development Started
March 2011	December 2011	100% of Infrastructure Development Complete
August 2012	August 2012	City of Dallas CNG/Hybrid Training Complete
Throughout	Throughout	Marketing, Outreach, and Training Campaign

ACCOMPLISHMENTS: ADMIN TASKS

Agreements Executed:

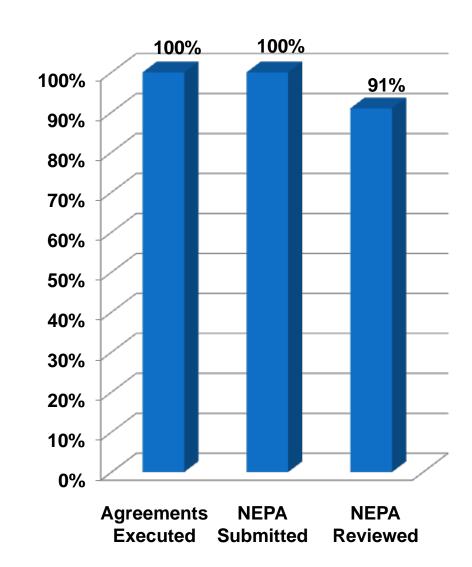
19 of 19 Subrecipients

NEPA Submitted:

- 11 of 11 Sites
- Vehicle Purchase and Conversion

NEPA Reviewed:

- 10 of 11 Sites
- Vehicle Purchase and Conversion



(As of March 10, 2011)

ACCOMPLISHMENTS: VEHICLES

376 Vehicle Projects Funded:

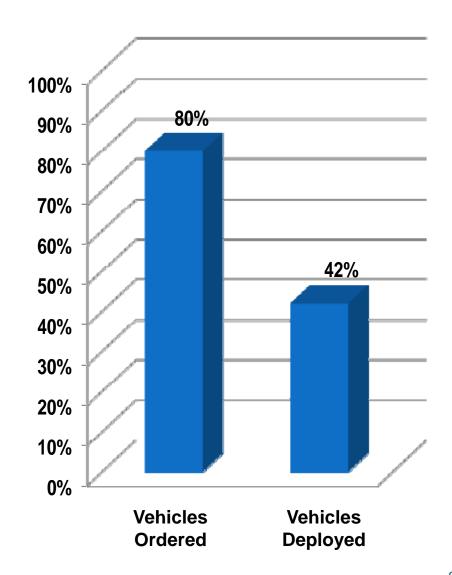
• CNG, Electric, Hybrid

Vehicles Deployed:

- 48 of 178 Light-Duty
- 111 of 198 Med-/Heavy-Duty

Additional Vehicles Ordered to Date:

- 64 of 130 Light-Duty
- 76 of 87 Med-/Heavy-Duty



(As of March 10, 2011)

ACCOMPLISHMENTS: REFUELING

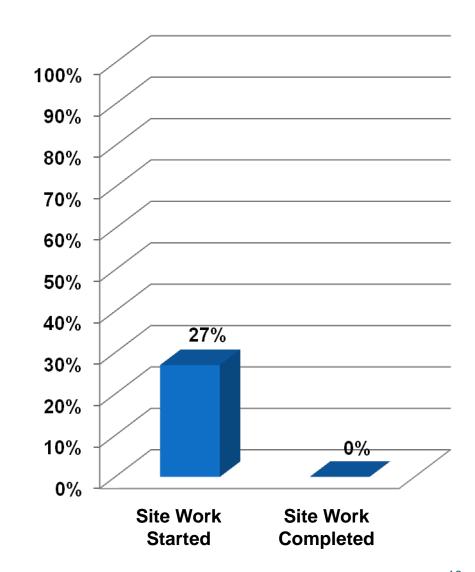
11 Refueling Sites Funded:

 CNG, Electric, Ethanol, Biodiesel

Site Work Started:

3 of 11 Refueling Stations

(5 Additional Sites currently in Design, Engineering, Permitting and Contracting Phases)



(As of March 10, 2011)

ACCOMPLISHMENTS: OUTREACH

Highlights:

- Advancing the Choice Event
- EV Showcase at State Fair

NCTCOG:

- 34 Total Events
- 1,670 Total Attendees

Partners:

- Presentations
- Press Releases and Articles
- Training and Education
- Decals on Projects





COLLABORATION AND PARTNERS

Private/Non-Profit (46% of DOE Funds)

Canteen Vending

Coca-Cola Enterprises

Frito-Lay North America, Inc.

Highway of Hope

Irving Holdings/Yellow Cab

New Bern Transport Corp.

PAM Transport, Inc.

Splash Transport, Inc.

Sysco Corporation

Public (52% of DOE Funds)

City of Dallas

City of Denton

City of Fort Worth

City of Garland

City of Lake Dallas

City of Richardson

City of Southlake

DFW International Airport

Fort Worth ISD

Mansfield ISD

FUTURE WORK (FY2011-2012)

Continue Administration and Oversight of Project

Complete NEPA Review of Funded Projects

Complete Construction of All Infrastructure Projects

Deploy Remaining 58% of Vehicle Projects

Access "Contingency" List of Approved Projects as Needed

Continue Development of CNG/Hybrid-Electric Training

Continue Marketing, Outreach, and Training Campaign

SUMMARY

Project Enhances Air Quality, Reduces Petroleum Use, and Preserves/Creates Jobs

Project is Fuel Neutral and Facilitates Use of a Variety of Alternative Fuels and Advanced Technologies

Project Engages a Number of Public, Private, and Non-Profit Interests and Partnerships Remain Strong

Overall Project Currently Slightly Behind Schedule

- Vehicle Lead Times and Infrastructure NEPA Clearance
- Subrecipient Internal Procurement/Approval Processes
- Reallocation of Funds

SUMMARY TABLE

Tasks	Total # Activities	FY 09-10	FY 10-11*	Percent Increase	Percent Remaining
Agreements Executed	19	4	19	78%	0%
NEPA Submitted	11	10	11	9%	0%
NEPA Reviewed	11	6	10	67%	9%
Vehicles Ordered	376	123	291	137%	20%
Vehicles Deployed	376	30	156	420%	58%
Site Work Started	11	1	3	200%	73%
Site Work Complete	11	0	0	0%	100%
City of Dallas CNG and Hybrid Training	2	0	0	0%	100%
Marketing, Outreach, Training Campaign	NA	4	36	800%	NA

*Cumulative Total